

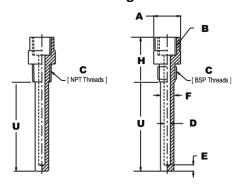
# Thermowell Bar stock screwed



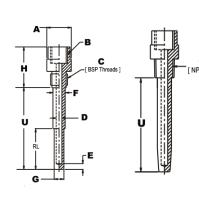
#### Features:

- These thermowells are manufactured from solid bar stock and installed into the process with the help of threaded process connection.
- This design is suitable for all types of RTD's, thermocouples, mechanical as well as digital thermometer
- Available in various shapes

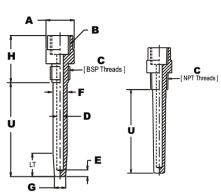
S - Straight



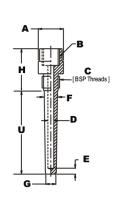
### R - Reduced tip



P – Partial taper



F - Full taper



- A Finished head size
- **B** Instrument Connection
- C Process Connection
- **D** Bore Diameter
- **E** Tip thickness
- **F** Major diameter
- **G** Minor diameter
- **H** Extension length
- U Insertion length
- RL Reduced tip length
- LT Taper length

## Ordering codes

1. Material		S6	5. Extension Length "H"	50mm
CS	Carbon steel		Please specify in mm	
<b>S4</b>	AISI 304 SS		0 B B: (   B	_
S6	AISI 316 SS (standard)		6. Bore Diameter "D"	7mm
S6L	AISI 316L SS		Please specify in mm	
МО	Monel		,	
16	Inconel 600		7. Major Diameter "F"	
18	Inconel 800		For S type Specify in mm	F22
Br	Brass		Major Diameter "F"	
НС	Hestalloy C		For e.g.: <b>F22</b> for 22 mm	OR
НВ	Hestalloy B		Ğ	
TI	Titanium		For R type Specify in mm	F22
TA	Tantalam		Major Diameter of step "F"	-G18
NI	Nickel		For e.g.: <b>F22</b> for 22 mm	-RL100
			Minor Diameter of step "G"	
2. Instrument Connection "B"		15BF	For e.g.: <b>G18</b> for 18 mm <u>Length of step "RL"</u>	OR
		-	For e.g.: <b>RL100</b> for 100 mm	OK
10BF	3/8" BSP[F]		1 of o.g. 112100 for 100 film	
10NF	3/8" NPT[F]		For P type Specify in mm	F22
10BTF	3/8" BSPT[F]		Major Diameter of Taper "F"	-G18
15BF	1/2" BSP[F]		For e.g.: <b>F22</b> for 22 mm	-LT150
15NF	1/2" NPT[F]		Minor Diameter of Taper "G"	
15BTF	1/2" BSPT[F]		For e.g.: <b>G18</b> for 18 mm	OD
20BF	3/4" BSP[F]		<u>Length of Taper "LT"</u> For e.g.: <b>LT150</b> for 150 mm	OR
20NF	3/4" NPT[F]		1 of e.g <b>L1130</b> for 130 mm	
20BTF	3/4" BSPT[F]		For F type Specify in mm	F22
M18F	M18 x 1.5[F]		Major Diameter of Taper "F"	-G18
M20F	M20 x 1.5[F]		For e.g.: <b>F22</b> for 22 mm	
* Without	capillary option		Minor Diameter of Taper "G"	
			For e.g.: <b>G18</b> for 18 mm	
	cess Connection "C"	10B	8. Tip Thickness "E"	5mm
10B	3/8" BSP[M]		Standard Tip thickness is 5 mm	
10N	3/8" NPT[M]		For others, please specify in mm	
10BT	3/8" BSPT[M]		i or ources, prease specify in film	
15B	1/2" BSP[M]		9. Insertion Length "U"	250mm
15N	1/2" NPT[M]			
15BT	1/2" BSPT[M]		Please specify in mm	
20B	3/4" BSP[M]		10 Ontions	
20N	3/4" NPT[M]		10. Options	LM
20BT	3/4" BSPT[M]		TG SS tag plate	
M20	M20 X 1.5[M]		PG Plug & chain in SS LM Laser Marking	
4. Finished Head Size "A"		28mm		I
Please	specify in mm	7		
, ,				

### Ordering Example: T1-S6-15BF-10B-28mm-50mm-7mm-F22-G18-LT150-5mm-250mm-LM

Note: Specifications and dimensions given in this product catalogue represents the state of engineering at the time of printing. Modifications may take place and materials specified may be replaced by others without prior notice.

